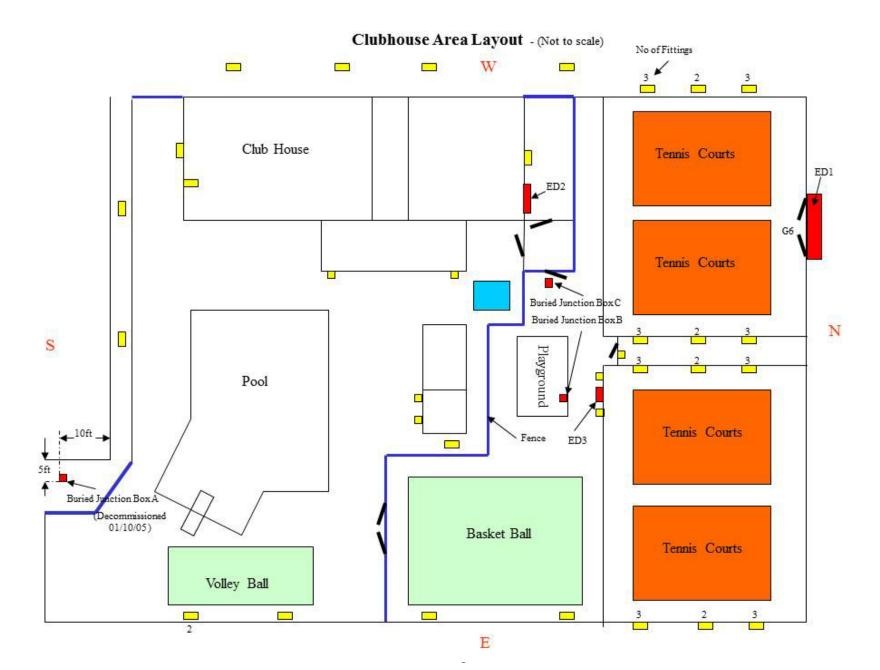
WSMA CLUBHOUSE AND POOL AREA ELECTRICAL EQUIPMENT LAYOUT

Last Revision – FEBRUARY 2024


D. J. Ellis

Contents


Clubhouse Area Layout	Page 3
Main Supply Electrical Distribution (ED) 1	Page 4
Main ED1 Breaker Box1	Page 5
ED1 Lighting Timer and Contactor Box (for NW Tennis Courts)	Page 6
Tennis Court Distribution Box - ED3	Page 7
Breaker Boxes and Timers ED2	Page 8
Breaker Boxes and Timers ED2 – View 2	Page 9
Timer 5 in Storage Shed	Page 10
Parking Lot/Pool Overlook Lights	Page 11
ED2 Breaker Box 1	Page 12
ED 2 Breaker Box 1 – Breaker Assignments	Page 13
ED2 Breaker Box 2	Page 14
ED 2 Breaker Box 2 – Breaker Assignments	Page 15
Timers Setting Chart	Page 16




Main Supply Electrical Distribution (ED)1 - In NW Tennis Court





Main ED1 Breaker Box (in Tennis Courts)



ED1 Lighting Timer and Contactor Box (for NW Tennis Courts)







Breaker Boxes and Timers ED2 – View 2

Timer (4) for Basketball Court lights, and Volley Ball Court lights via the switch below.



Switch for Volley Ball Court Lights controlled via the timer above it.

<u>Timer 5 in Storage Shed – Not in Service</u>



Parking Lot/Pool Overlook Lights



ED2 Breaker Box 1




ED 2 Breaker Box 1 – Breaker Assignments

Row	Function	Amps	Function	Amps			
	Outlet on ED3 (opposite Playground) and tennis court cameras plus Timer (4)	_	Kitchen Outlets (3)	20			
1	feeding Volley Ball Court lights via switch below timer	20	Not Identified	20			
2	Not Identified - feeds via Timer 3 (previous basketball lights feed?)	20	Porch, Passage-way and Entry -way lights	20			
2	RH Timer (3) – Clubhouse Exterior Lights	20	Dishwasher, Garbage Disposal and Big Room Outlet on Kitchen Wall	20			
3	Big Room Spotlights	20	Mens' and Ladies' Restroom lights, fans and GCFI outlets				
	Ladies' Restroom Hand Dryer	20	Sprinker Supply Outlet	20			
			Basketball Court Lights via Timer (4)	20			
4	Mens' Restroom Hand Dryer	20	Small Room+Ladies Room Entrance Lights	20			
5	LH Timer (1) - Front Tree Lights	15	Outlets on Big Room interior W,S and E and exterior S walls+Car Park lights and cameras	20			
			Club House Big Room Lights (10 LED Panels)	20			
	National		See Note 2 below	20			
6	Not In Use	15	Baby Pool Pump+Acid and Chlorine feed Pumps	20			
7	Pool Lights (via contactor operated by	0.0	Pump Room Extractor Fan	15			
8	switch in Guard Room)	30	Microwave Oven	20			
			Refrigerator	20			
9	Blank Slot		Note 1*: Chemical Room Light and Fan,				
			Water Fountain, Storage Rooms Lights (Pump House Lights, Guard Rool Light at				
10	Blank Slot		Note 2: Big Room Entrance Light, Big Room				
	Cabana and Storage Shed+GCFI Outlets	_	Chair and Table Storage Closet Lights, Attic Light				
11	on Light Pole at rear of Storage Shed and basketball court cameras	20	Kitchen Light, Utility Closet and Entrance Outlets				
12	See Note 1	20	Outlet on Big Room N Wall (outside of Chair and Table Storage Closet) and DVR Closet outlet				

^{*} Note that the Guard Room light and outlet, and the adjacent storage room light are protected by a GCFI on the external wall

ED2 Breaker Box 2



Page 14 of 16

ED 2 Breaker Box 2 – Breaker Assignments

Row	Function	Amps	Function	Amps
2	Club House Big Room Heater and Air Handling System - Unit nearest pool (Feeds two 60A breakers in	100	Club House Big Room Heater and Air Handling System - Unit nearest street (Feeds one 60A breaker in	60
	unit)		unit)	
3			Kitchen Range	50
4			Nichen hange	30
5	Main Pool Pump - 7.5 HP	30		
6			NE Tennis Court Lights	40
7				
8	Club House Big Room Heater and Air Handling System - Unit nearest	60	Not In Use	30
9	street (Feeds one 60A breaker in unit)	60	Not in ose	30
10	Water Heater (in Attic)	20	A/C Unit 2 (Big Room)	40
11	A/C Linit 2 (Small Boom)	30	A C Chill 2 (Big Hoofil)	40
12	A/C Unit 3 (Small Room)	30	Heater and Air Handling System -	60
13	A/C Linit 1 (Dig Doom)	50	Small Room and Rest Rooms	60
14	A/C Unit 1 (Big Room)	50	Cntr Timer (2) - NE Tennis Court Lights	20

A/C Unit Identification

ED 2 Breaker Boxes and Timers

A/C 1 A/C 2 A/C 3

Location: W095 49, N29 48

U. S. Naval Observatory Washington, DC 20392-5420

Central Standard Time on 1st of each month

	Jan. Feb.		Mar.		Apr.		May		June]			
R	ise (AM)	Set (PM)	Rise (AM)	Set (PM)	Rise (AM)	Set (PM)	Rise (AM)	Set (PM)	Rise (AM)	Set (PM)	Rise (AM)	Set (PM)]	
	7:18	17:34	7:13	18:00	7:48	19:22	7:12	19:42	6:40	20:00	6:23	20:19	-	Adjusted for DST
1	July	11	Aug.		Sept.		Oct.		Nov.		Dec.	0]	
R	ise (AM)	Set (PM)	Rise (AM)	Set (PM)	Rise (AM)	Set (PM)	Rise (AM)	Set (PM)	Rise (AM)	Set (PM)	Rise (AM)	Set (PM)	1	
	6:26	20:27	6:43	20:15	7:00	19:44	7:16	19:08	6:37	17:36	7:01	17:23	←	Adjusted for DST

